

Why is Afterschool & Out-of-School Time so Important in Clark County, NV?







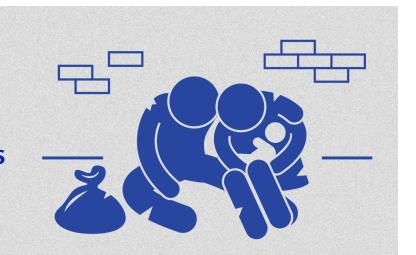
84% of NV **Parents Agree**

OST programs help them keep their jobs

- 106,228 youth are enrolled in OST programs while 135,210 youth are waiting to enroll
- 1 in 5 youth are alone and unsupervised after the school day ends
- 270,900 children ages 6 to 12 have all available parents in the labor force
- 21.4% of Nevada Youth aged 3-17 have mental, emotional, developmental, or behavioral challenges
- 29.9% of Nevadans do NOT claim English as their 1st Language

In Clark County:

17.6% of residents under 18 are living in poverty For communities of concentrated poverty, afterschool programs provide an array of supports such as a safe environment and nutritious meals.



Out of the 606 OST programs identified in NV, 280 completed the survey for this data.

> In Clark County, 257 OST programs completed the survey.



of programs offer at least 1 type of free meal

> compared to 93% of all Nevada programs

In Clark County:



73.2%

of programs serve youth living in lower income households



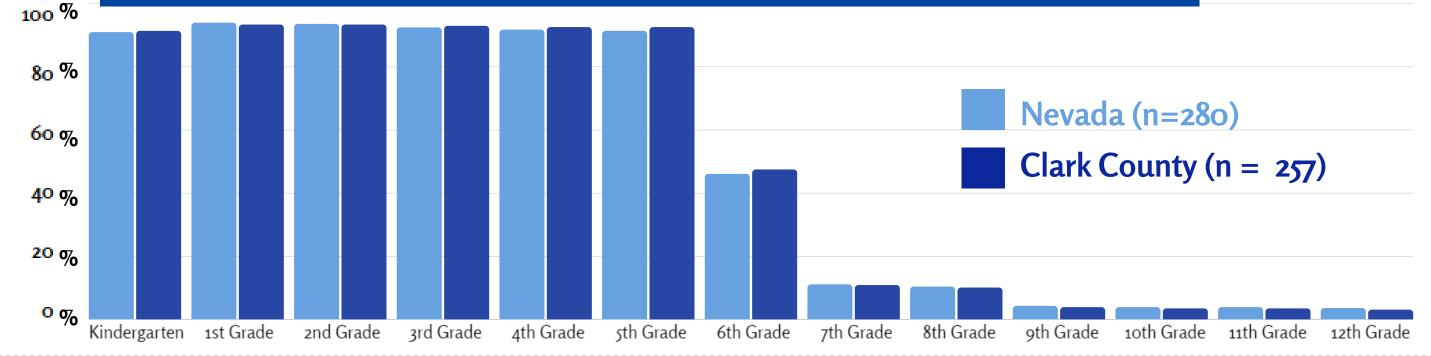
18.7% of programs offer services in languages other than **English**



of programs provide some type of financial assistance

compared to 96.8% of all Nevada programs

% of Nevada and Clark County Programs Serving Each Grade Level



Overall:

Youth who attend out-of-school time (OST) programs:

- Have better grades
- Better school attendance
- Are more excited about learning

Through high quality programs, youth are able to build foundational skills to help them reach their fullest potential.



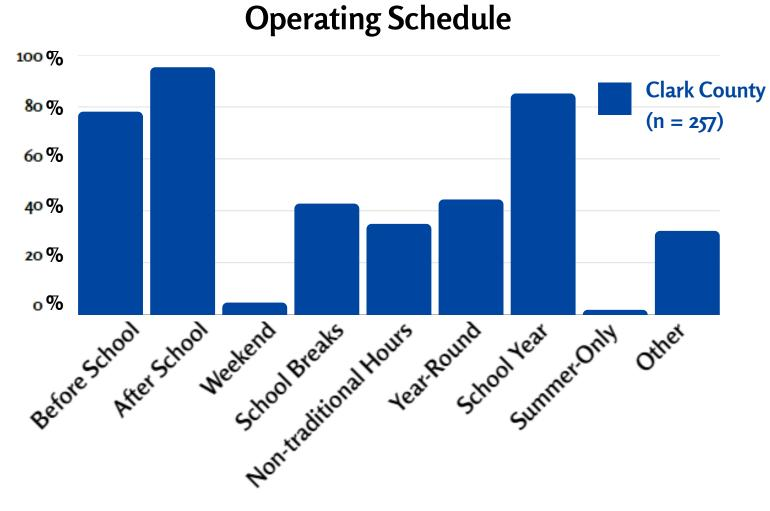


Use this QR code to access our resources and full survey report.

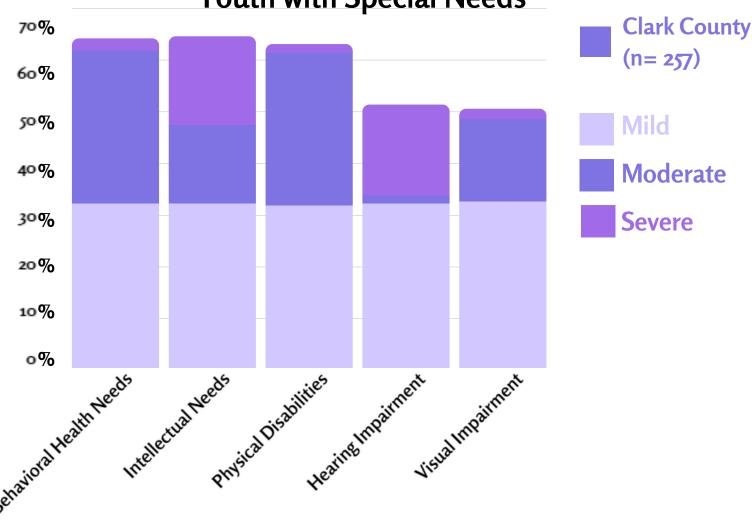
Afterschool & Out-of-School Time in Clark County

2024 Nevada Afterschool & OST Programs Survey Results Continued





Clark County Programs Accommodating Youth with Special Needs

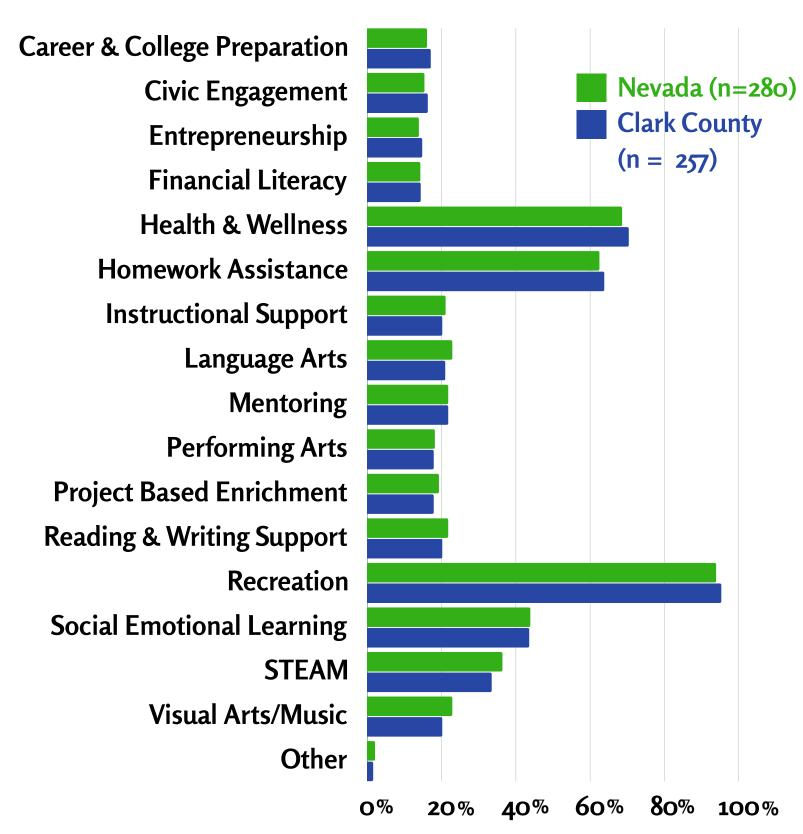


A Provider Perspective: Clark County What are the barriers to special needs accommodations in your program? Lack of Training 52.1% Lack of Equipment and/or Infrastructure Lack of Funding 31.5% Clark County

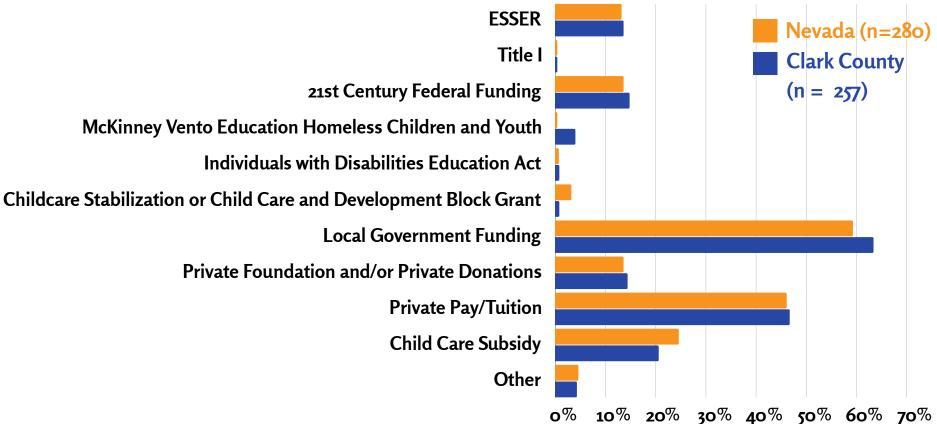
15.2%

Not Enough Staff

Program Activities, Services, & Features



OST Program Funding Sources



RECOMMENDATIONS:



Support for staff recruitment, professional development & staff retention

2

(n= 257)

Sustainable funding for Afterschool & Out-of-School Time to be more affordable & accessible to all children



Support collaboration
& partnerships between
schools & expanded
learningo opportunities